

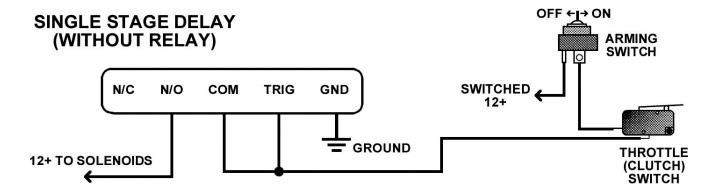
TIME DELAY BOX P/N 15838NOS

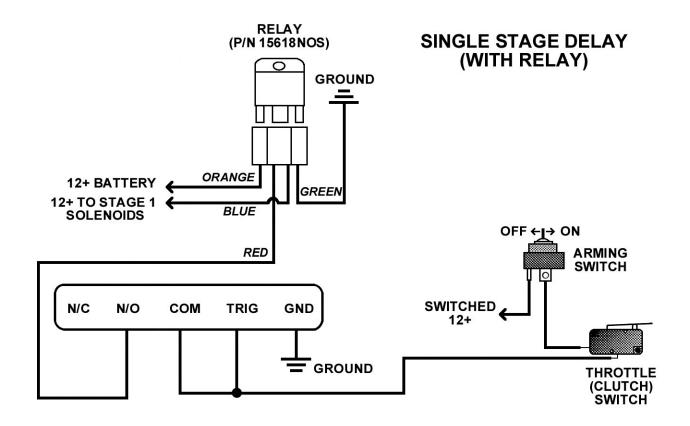
A5163-SNOS

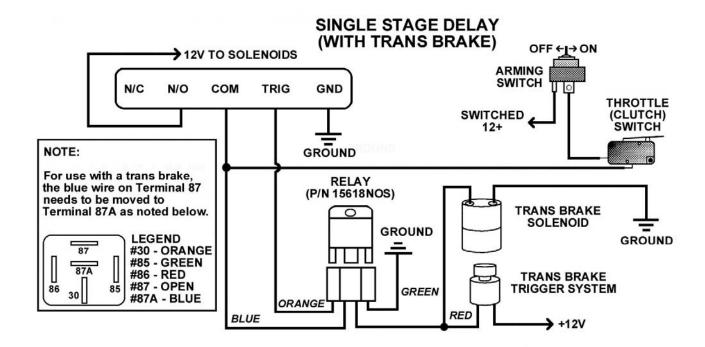
INTRODUCTION:

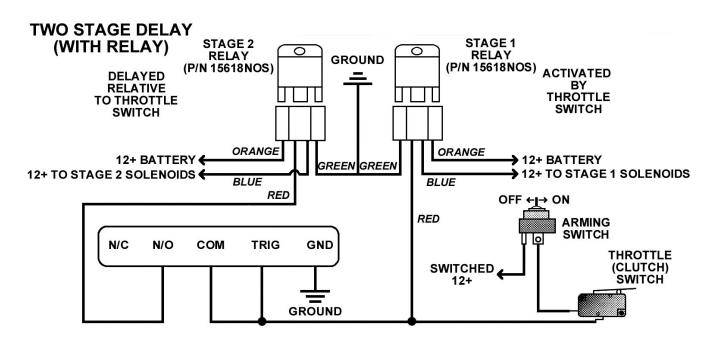
This TIME DELAY BOX is designed to allow you to activate (time delay) or deactivate (turn off) a nitrous system based upon the time constants selected on the box. Time range of time available is adjustable from 0 to 9.9 seconds in .1 second increments.

TYPICAL WIRING SCHEMATICS:









INSTALLATION TIPS:

If using an NOS RPM switch (P/N 15879NOS), connect the yellow wire from the RPM switch to the green wire from the relay that you desire to trigger.

Components used in this delay box are designed to handle a current load of up to 40 amps. If you intend to wire a system without using relays, make sure the other electrical components you use are capable of handling the current loads of your system.

If using a pushbutton to activate the delay box, connect it in place of the throttle (clutch) switch shown.

NOS Technical Support

Phone: 1-866-GOHOLLEY Fax: 1-270-781-9772

For online help, please refer to the Tech Service section of our website: www.holley.com

A5163-SNOS Revised 3-29-02